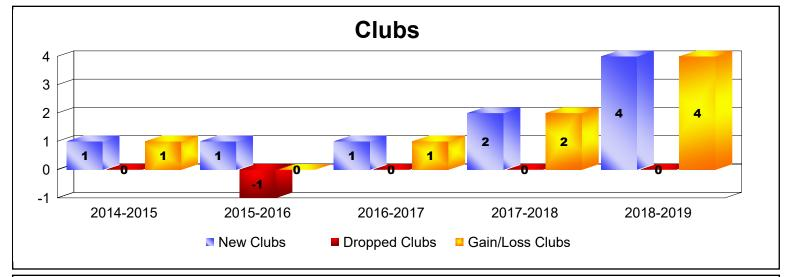
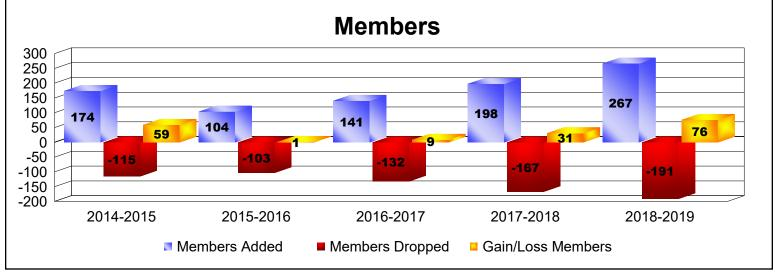
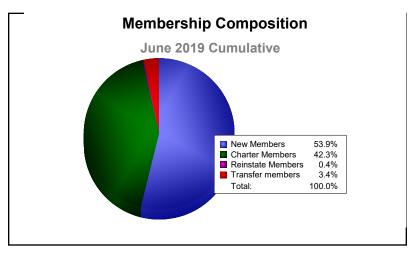
District J 3

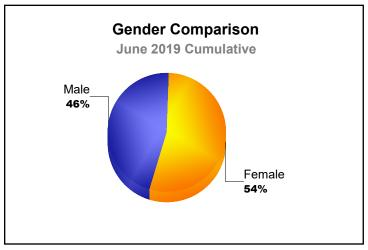
As of June 2019 Cumulative

Year	New Clubs	Dropped Clubs	Gain/ Loss Clubs	New Members	Charter Members	Reinstate Members	Transfer Members	Total Member Added	Total Members Dropped	Gain/ Loss Members
2014-2015	1	0	1	141	24	8	1	174	-115	59
2015-2016	1	-1	0	72	24	1	7	104	-103	1
2016-2017	1	0	1	109	23	6	3	141	-132	9
2017-2018	2	0	2	134	46	5	13	198	-167	31
2018-2019	4	0	4	144	113	1	9	267	-191	76
Average	2	0	2	120	46	4	7	177	-142	35









MBR0065 Page 1 of 1 10/23/2019 1:29:24PM